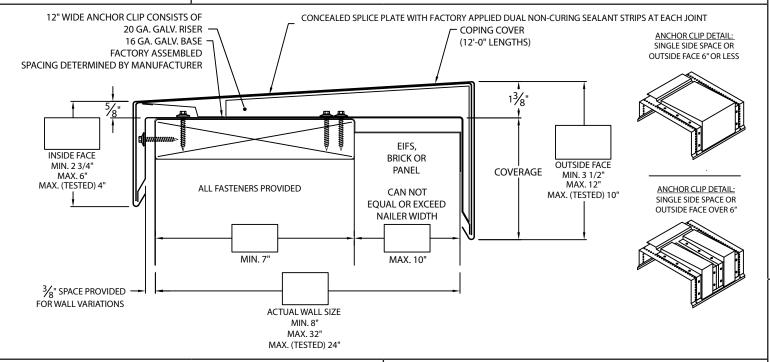


VERSITRIM CANTILEVER COPING

SINGLE CANTILEVER VERSION



APPROVALS* MATERIAL* Color: _____ ☐ 24 Ga. Galv. Steel ANSI/SPRI/FM 4435/ES-1 Finish: 22 Ga. Galv. Steel Test Pressures listed in notes ☐.040" Aluminum MIAMI-DADE COUNTY Substrate: ☐ .050" Aluminum □ Wood If substrate is not given, wood fasteners ☐ Masonry ☐.063" Aluminum will be provided. □ OTHER: _____ ☐ Metal

 Lineal	Feet (12'-	0" Le	ngths)

_____ Outside Miter (90°)

Inside Miter (90°)

Right Endcaps

Left Endcaps

QUANTITIES	
	Accessory Type*: ☐ Quicklock (Default) ☐ Welded (Surcharge)

_____ Right Endwall Flashing (Coping Version)

Left Endwall Flashing (Coping Version)

Right Endwall Flashing (Splice Plate Version)

Left Endwall Flashing (Splice Plate Version)

* NOTES

- Oil canning can occur on larger face heights; recommend 22 ga.,.050" or .063" for face height over 8"
- 24 Ga. and .040" Aluminum covers available for wall sizes 8" to 24" ONLY
- Unless otherwise noted, fabrication of miters and accessories are furnished standard utilizing a non-penetrating quicklock joint, the factory sealed watertight
- Welded accessories require a minimum material thickness of .050"
- For non-90 miters, see separate print approval

PROJECT INFO

- Product should be installed per provided installation instructions
- ANSI/SPRI/FM 4435/ES-1 test pressures up to 128 psf (Horizontal) and 221 psf (Vertical)

Project Name:		
Architect:		
Roofing Contractor:		
Project Type:		

$\overline{}$	By selecting this box you have verified and	

confirmed that dimensions, sizes, and quantities are correct. All products will be installed in strict accordance with

Date:

printed instructions.

Customer Service 800-558-2162 (Metal-Era)

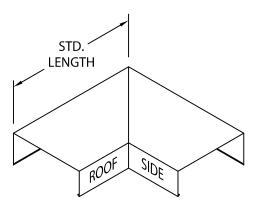
SHT #: of DATE: _ **09/19/24** DRN BY: JJC

CKD BY: DWG #:

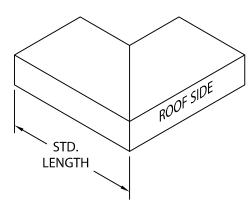


VERSITRIM CANTILEVER COPING

SINGLE CANTILEVER VERSION STANDARD ACCESSORIES

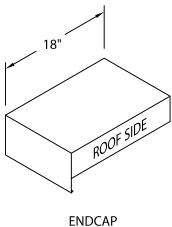


OUTSIDE MITER

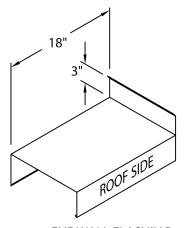


INSIDE MITER

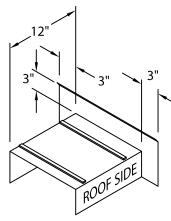
MITER STANDARD LEG LENGTH:
WALL SIZE + 10 3/8" = LENGTH



ENDCAP (LEFT HAND SHOWN)



ENDWALL FLASHING COPING VERSION (RIGHT HAND SHOWN)



ENDWALL FLASHING
SPLICE PLATE VERSION
(RIGHT HAND SHOWN)
(AVAILABLE ONLY IN
.040" WELDED, PAINTED
TO MATCH COPING)

NOTES

Additional accessories are available including:

- Transition Miters
- Straight Transition Miters
- "T" Miters
- "Z" Miters
- Step-up Miters
- Peak / Valley Miters
- Pilaster Caps
- Radius Coping

For additional accessory requirements, attach sketches or call manufacturer for assistance.

Customer Service 800-558-2162 (Metal-Era)

SHT #:	of
DATE: O	9/19/24
DRN BY:	nc
CKD BY: _	мм
DWG #: _	18011-23095
REV.	С