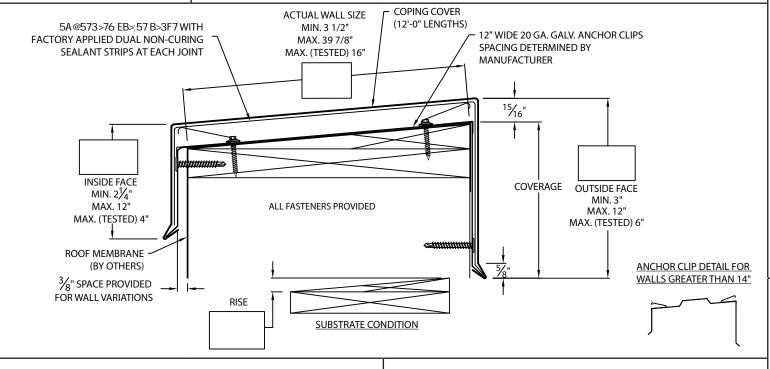


VERSITRIM COPING

EXISTING SLOPE



APPROVALS*

ANSI/SPRI/FM 4435/ES-1
Test Pressures listed in notes



MIAMI-DADE COUNTY

MATERIAL*

- ☐ 24 Ga. Galv. Steel☐ 22 Ga. Galv. Steel☐
- ☐.040" Aluminum
- ☐ .050" Aluminum ☐ .063" Aluminum
- OTHER:
- Color: _____ Finish: _____
- Substrate: (For Top Fasteners)
- If substrate is not given, wood fasteners will be provided.
 - ☐ Metal

QUANTITIES

_____ Lineal Feet (12'-0" Lengths)

_____ Outside Miter (90°)

Inside Miter (90°)

_____ Right Endcaps

__ Left Endcaps

Accessory Type*: □ Quicklock (Default) □ Welded (Surcharge)

_____ Right Endwall Flashing (Coping Version)

Left Endwall Flashing (Coping Version)

Right Endwall Flashing (Splice Plate Version)

_____ Left Endwall Flashing (Splice Plate Version)

* NOTES

- Oil canning can occur on larger face heights and wall widths; recommend 22 Ga.,.050" or .063" Aluminum for face height over 8" or wall width over 12".
- 24 Ga. and .040" Aluminum covers available for wall sizes 3.5" to 24" ONLY
- Unless otherwise noted, fabrication of miters and accessories are furnished standard utilizing a non-penetrating quicklock joint, then factory sealed watertight
- Welded accessories require a minimum material thickness of .050" Aluminum
- For non-90 miters, see separate print approval
- Product should be installed per provided installation instructions
- ANSI/SPRI/FM 4435/ES-1 test pressures up to 226 psf (Horizontal) and 391 psf (Vertical)

PROJECT INFO

Project Name:	
Architect:	
Roofing Contractor:	_

Project Type:

By selecting this box yo confirmed that dimensionare correct. All	
products will be installed in strict accordance with	SHT #: of
printed instructions.	09/19/24

Date: _____

Customer Service 800-558-2162 (Metal-Era) SHT #: _____ of ____ DATE: _____O9/19/24 DRN BY: JJC

CKD BY: MM

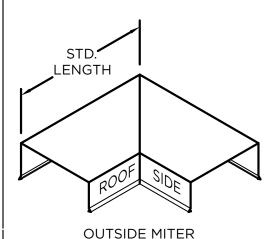
18011-19347

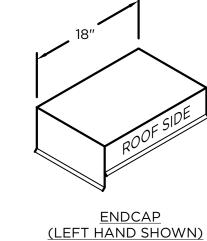
DWG #: J

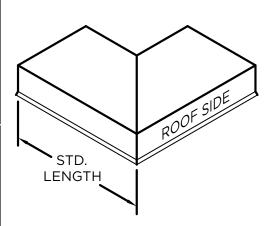


VERSITRIM COPING

STANDARD ACCESSORIES

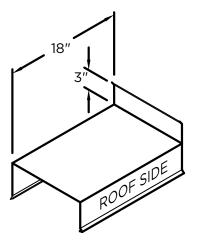




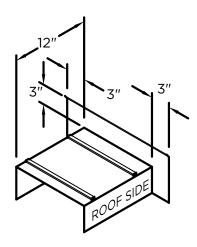


INSIDE MITER

MITER STANDARD LEG LENGTH: WALL SIZE + 9 $\frac{5}{8}$ " = LENGTH



ENDWALL FLASHING
COPING VERSION
(RIGHT HAND SHOWN)



ENDWALL FLASHING
SPLICE PLATE VERSION
(RIGHT HAND SHOWN)
(AVAILABLE ONLY IN
.040" WELDED, PAINTED
TO MATCH COPING)

NOTES

Additional accessories are available including:

- Transition Miters
- Straight Transition Miters
- "T" Miters
- "Z" Miters
- Step-up Miters
- Peak / Valley Miters
- Pilaster Caps
- Radius Coping
- Arched Coping

For additional accessory requirements, attach sketches or call manufacturer for assistance.

Customer Service 800-558-2162 (Metal-Era)

SHT #:	of
DATE:	09/19/24
DRN BY:	11C
CKD BY:	ММ
DWG #: _	18011-19347
DEV/·	J